





## NILS FROMMHOLD

CHALLENGE ROTH CHAMPION IRONMAN ARIZONA CHAMPION IRONMAN SOUTH AFRICA CHAMPION IRONMAN 70.3 SWITZERLAND CHAMPION IRONMAN 70.3 POLAND CHAMPION

ANJA BERANEK 2 X IRONMAN CHAMPION & EUROPEAN CHAMPION



# **A NEW STANDARD IN POWER TRAINING**

Inspired by the movement of road cycling, triathlon and Crossfit® endurance training, the unique design of the IC8 Power Trainer makes it the #1 bike for cyclists and indoor trainer for sports and fitness athletes. Built to feel and ride just like an outdoor road bike, and with greater Power accuracy and wattage than any other indoor cycle, the IC8 Power Trainer delivers superior results for cycle-specific training, Crossfit® endurance WODs, High Intensity Interval Training (HIIT), fitness testing, rehabilitation, and more.







**IC8 POWER TRAINER** 

Inspired by the movement of road cycling, the IC8 is a high-performance indoor cycle for serious riders and a challenging power trainer for all athletes. With greater power accuracy, wattage and performance data than any other indoor cycle, the IC8 delivers superior results for facilities running cycle-specific coaching, high-intensity interval training and endurance training.

- WattRate<sup>®</sup> Power Meter (direct, +/-1% tolerance) Freewheel drivetrain
- · WattRate® TFT Computer with polar view
- Coach By Color<sup>®</sup> intensity guide
- · Connect Technology (Bluetooth & ANT+)
- · Self-powered generator with LiPo battery
- · 300 degree resistance control via dial
- Supported handlebar & saddle height adjustment Padded unisex performance saddle
- Full cover shroud
- · 0 3800W magnetic resistance
- · Oversized chain with automated tensioning system · Arc frame access

- Pro performance handlebars
- · Stepless 4-way adjustment of handlebar & saddle
- Off-set frame geometry with 155 mm Q Factor
- Multi hand position, soft PVC handlebar
- · Dual-sided SPD compatible pedals
- · Oversized stabilizer bars incl. leveling feet
- · Premium protection/stretch plates











MAGNETIC RESISTANCE WATTRATE® POWER

CONNECT SELF POWERED WATTRATE® Technology Green Energy Polar View





+/-1% ACCURACY

# WATTRATE® DIRECT **POWER METER**

WattRate is the market's most accurate power meter and offers a direct measuring tolerance of +/-1%, and accuracy that is groundbreaking in indoor cycles. The WattRate direct power meter is located at the intermediate transmission and uses photocells to directly measure the torsion (twisting force) of the spindle. The design never requires recalibration and is resistant to external factors such as temperature and humidity.



Road and Triathlon inspired handlebar design incl. drops, hoods and time trial forearm rests









# PRO **PERFORMANCE BARS**



**AERO BARS** 

For triathlon and track



**AERO PADS** 

For triathlon and track

For road and track



POWER

**TRAINER** 

IC8







# OVERSIZED CHAIN AND AUTOMATED TENSIONING SYSTEM

0 0

Oversized and automatically tensioned for durability, performance and reduced servicing.



### AUTOMATED TENSIONING

For reduced servicing



For the finest of tuning

**4-WAY STEPLESS ADJUSTMENT** 



**OFFSET FRAME** 

For maximum comfort and performance

# ADVANCED BIKE FIT

155MM Q-FACTOR

1 ----

The offset frame's range and post angles, 155 mm Q-Factor, and 4-way stepless adjustment allows you to set up as relaxed or aggressive as your training dictates.





# **IC8** FEATURES



### **USER ASSIST POSTS**

Gas assisted handlebar and saddle height for quick and easy adjustment



### FREEWHEEL DRIVETRAIN

Emulating the exact performance and experience of your outdoor bike right down to the sound of the bearings and relief of your legs every time you need to stop pushing



A compact generator recharges an integrated lithium polymer battery that powers all electronics





# WATTRATE® **TFT COMPUTER**

Designed by cyclists and built on Linux, WattRate® delivers unparalleled data, performance and connectivity.

#### Data

Presented over 5 screens, with the orientation of zooming into more data as you scroll, the User Interface keeps life simple whilst offers up over 40 performance metrics. At the end of your sessions view a comprehensive summary of your training including each and every lap.

#### Performance

A full-color screen with a color changing front LED for coaches. Customizable screen flows, designs and training zone animations provide engagement and motivation during training.

#### Connectivity

A customised Bluetooth® connection with the ICG® Training App tracks rides and data. ANT+ transmission enables power and cadence connection to a wide range of third party apps.





**IC8** 





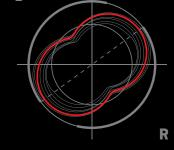
BEGINNER

over 90 rpm.



### INTERMEDIATE

This rider is stomping on the pedals and This rider is creating power over a hasn't yet learned how to move their legs larger range of their pedal stroke and has across the bottom or top of the pedal a smoother pedal action. They are using a stroke. Their motion is jerky and they are larger percentage of their muscles to help likely bouncing in the saddle when riding produce power at the top and bottom of to their wattage output at the bottom. the pedal stroke.



### **ELITE CYCLIST**

This rider produces power nearly from 12 o'clock to 6 o'clock on the pedal stroke. They are producing power early at the top of the pedal stroke and continue to contribute This rider is "sewing machine" smooth.

# WATTRATE® **POLAR VIEW**

View in real time, and analyze at the end of the workout, detailed data on how you apply force through each pedal stroke and the balance between your left and right leg. Improving pedaling efficiency reserves energy and increases power – ultimately making you faster for longer.



# **NDOOR CYCLES**

POWERED BY ICG



\*\* \*\*\* () )











## **IC7 INDOOR CYCLE**

The multiple award winning IC7 combines a modern design with an extended range of top features. The most precise WattRate® Power Meter, Coach By Color® intensity guide for the user and the instructor, maximum user comfort, easy servicing and data exchange with external devices, makes the IC7 a one of a kind Indoor Cycle.

U

- WattRate<sup>®</sup> Power Meter (direct, +/-1% tolerance) 2-Stage drivetrain
- WattRate® TFT Computer with color display
   Stepless 4-way adjustment of handlebar & saddle
- Coach By Color<sup>®</sup> intensity guide
- Connect Technology (Bluetooth & ANT+)
   Multi hand position, soft PVC handlebar
- Self-powered generator with LiPo battery
   Dual-sided SPD compatible pedals
- Magnetic brake system with position sensor
   Integrated dual bottle holder
- 300 degree resistance control via dial
   Padded unisex sports saddle
- Supported handlebar&saddle height adjustment
   Oversized stabilizer bars incl. leveling feet
- Full cover shroud



WATTRATE® DIRECT POWER

COACH BY COLOR®

CONNECT TECHNOLOGY


Arc frame access

SELF POWERED GREEN ENERGY

Off-set frame geometry with 155 mm Q Factor

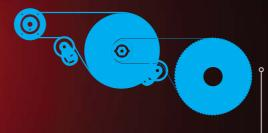
Premium protection/stretch plates





# 2-STAGE DRIVETRAIN

With an immense 1:11 gear ratio this revolutionary design equipped with ICG's hybrid Poly-V & tooth belt technology is capable of transferring extreme levels of torque smoothly and generates an incredibly fast flywheel speed. Combined, these features create the ultimate connection to every pedal stroke.



Two-stage drivetrain uses one left and one right-sided pulley system to drive the flywheel.

107



# WATTRATE® DIRECT POWER METER

The launch of WattRate® — the market's most accurate power meter that offers most accurate power meter that offers a direct measuring tolerance of +/- 1%. Such accuracy is groundbreaking in Indoor Cycles. The WattRate<sup>®</sup> direct power meter is located at the intermediate transmission and uses photocells to directly measure the torsion (twisting force) of the spindle. The design never requires recalibration and is fully resistant to external factors such as temperature, humidity and transportation.

Uses photocells to directly the torsion (twisting force) of the spindle.





022 🛠



INDOOR

CYCLES


IÇ



# WATTRATE® FULL COLOR TFT COMPUTER

The WattRate<sup>®</sup> Full Color TFT Computer The WattRate<sup>®</sup> Full Color 1F1 Computer features a bright, self-powered, fully integrated TFT screen and a front LED display. This patented feature simultaneously displays individual training intensity for the user and the trainer. The screen displays a wealth of valuable training data gude as watta beauty at training data such as watts, heart rate, rpms, exercise duration and resistance level. The five touch sensor buttons ensure a fast and intuitive operation of the computer, even during workouts. It's now possible to capture training related data to external devices via Bluetooth and ANT+ (including ICG<sup>®</sup> Connect & ICG<sup>®</sup> Training App).





Shows the user's "actual" performance data in one screen view, including rpms, resistance level, watts, training zone and dynamic lap function.

50

50.1

1.3

PM 000% 💖

24

24.1

0.5

#### DISPLAY 2 50 RPM BIKE @ \$ 00:00:00

Shows the user's further detailed "actual" performance data such as as heart rate, watt / KG and watt / HR.

<b>2</b> 780 BIKE	@ \$ 60:02:00
250 658	118 176
Watt Avg / Max	BPM Avg / Max
105 120	<u>28</u> 40
RPM Avg / Max	MPH Avg / Max
1.7	4.7
Wall/KG Avg / Max	Watt/HR Avg / Max
56	4.7
Level Avg / Max	TSS/IF

## **DISPLAY 3**

Provides the user with a quick review of "maximum" and "average" performance values during the workout along with lap statistics.



#### DISPLAY 4

CONSOLE DISPLAYS COACH BY COLOR®

PERFORMING IN THE MAXIUM TRAINING ZONE - RED

Displays real-time feedback of a user's time in each training zone – watt rate or heart rate training modes, along with how many miles and calories have been burnt in each training zone.











## IC6 INDOOR CYCLE

3

The IC6 combines innovative design with high-quality mechanical and electronic components. The WattRate® TFT computer with integrated power supply features performance indication in watts, data exchange with external devices as well as a Coach By Color® intensity guide for the user and instructor.

WattRate<sup>®</sup> Power Meter

- Coach By Color<sup>®</sup> intensity guide
- Self-powered generator with LiPo battery
   Dual-sided SPD compatible pedals
- Magnetic brake system with position sensor
   Integrated dual bottle holder
- Resistance control via lever
- Supported handlebar height adjustment
   Oversized stabilizer bars incl. leveling feet
- Full cover shroud

- Poly-V belt drivetrain system
- WattRate® TFT Computer with color display
   - 4-way adjustment of handlebar and saddle
  - Off-set frame geometry with 155 mm Q Factor
- Connect Technology (Bluetooth & ANT+)
   Multi hand position, soft PVC handlebar

  - Padded unisex sports saddle

  - Premium protection/stretch plates









CONNECT TECHNOLOGY



SELF POWERED GREEN ENERGY





166





## SELF-POWERED GENERATOR

Renewable, green-energy. No batteries required. Capturing the riders energy the compact generator at the flywheel recharges the bike's integrated lithium polymer battery.



The WattRate<sup>®</sup> Power Meter displays a precise measurment of the user's effort in watts. This precision is achieved by using the patent flywheel run down technology and while riding, a positioning sensor measures the resistance applied to the magnetic brake system.



## WATTRATE<sup>®</sup> POWER METER



## MAGNETIC RESISTANCE

The resistance lever gives the user tactile feedback and also allows quick adjustment. Located directly beneath the handlebar, the vertical adjustment lever is easy to reach from all riding positions. The actual resistance level is displayed to the user in real-time on the WattRate<sup>®</sup> computer.



# **"USER-ASSIST" POST**


ICG's user assist handlebar post technology reduces the handlebar weight to minimize setup challenges. A system that provides a maximum user comfort.



# WATTRATE® FULL COLOR TFT COMPUTER

The WattRate<sup>®</sup> Full Color TFT Computer features a bright, self-powered, fully integrated TFT screen and a front LED display. This patented feature simultaneously displays individual training intensity for the user and the trainer. The screen displays a wealth of valuable training data such as watts, heart rate, rpms, exercise duration and resistance level rpms, exercise duration and resistance level. The five touch sensor buttons ensure a fast and intuitive operation of the computer, even during workouts. It's now possible to capture training related data to external devices via Bluetooth and ANT+ (including ICG<sup>®</sup> Connect & ICG<sup>®</sup> Training App).





Shows the user's "actual" performance data in one screen view, including rpms, resistance level, watts and training zone and dynamic lap function.

50

IPM 000% 💜

50.1

1.3

24

24.1

0.5

#### DISPLAY 2 50 RPM BIKE @ \$ 00:00:00

Shows the user's further detailed "actual" performance data such as as heart rate, watt / KG and watt / HR.

2 780 BIKE	@ \$ 60:02:00
250	118
658	176
Watt Avg / Max	BPM Avg / Max
105	28
120	40
RPM Avg / Max	MPH Avg / Max
1.7	4.7
6.0	1.1
Wall/KG Avg / Max	Watt/HR Avg / Max
56	4.7
100	1.1
Level Avg / Max	TSS/IF

## DISPLAY 3

Provides the user with a quick review of "maximum" and "average" performance values during the workout along with lap statistics.




#### DISPLAY 4

**CONSOLE DISPLAYS COACH BY COLOR®** PERFORMING IN THE MAXIUM TRAINING ZONE - RED

Displays real-time feedback of a user's time in each training zone – watt rate or heart rate training modes, along with how many miles and calories have been burnt in each training zone.











## **IC5 INDOOR CYCLE**

5

The IC5 combines innovative design with high-quality mechanical components. Thanks to the WattRate<sup>®</sup> LCD computer, IC5 features performance displayed in watts, data exchange with external devices as well as the Coach By Color<sup>®</sup> intensity guide (for the user only).

- WattRate<sup>®</sup> Power Meter
- WattRate<sup>®</sup> LCD Computer
- Coach By Color<sup>®</sup> intensity guide
- Connect Technology (Bluetooth & ANT+)
   Dual-sided SPD compatible pedals
- Magnetic brake system with position sensor
   Integrated dual bottle holder
- Resistance control via lever
- Full cover shroud
- Poly-V belt drivetrain system

- 4-way adjustment of handlebar and saddle
- Off-set frame geometry with 155 mm Q Factor
- Multi hand position, soft PVC handlebar

- Padded unisex sports saddle
- Supported handlebar height adjustment
   Oversized stabilizer bars incl. leveling feet
  - Premium protection/stretch plates








CONNECT TECHNOLOGY



An integrated magnetic sensor measures the position of the magnet enabling to display the resistance level (0-100%) on the WattRate® computer. This way the resistance curve will be identical on all bikes.

The resistance lever gives the user tactile feedback and also allows guick adjustment. Located directly beneath the handlebar, the vertical adjustment lever is easy to reach from all riding positions.





1847 16 15 14 16 16 1 1 1 1 1 1

## MAGNETIC RESISTANCE

ICG's magnetic resistance is engineering at its best. A service-free technology that provides the user a greater resistance range and reduces operational down time and cost.





## WATTRATE<sup>®</sup> POWER METER

The WattRate<sup>®</sup> Power Meter displays a precise measurment of the user's effort in watts. This precision is achieved by using the patent flywheel run down technology and while riding, a positioning sensor measures the resistance applied to the magnetic brake system.



## POLY-V BELT DRIVETRAIN

The drivetrain equipped with Poly-V belt is capable of transferring extreme levels of torque smoothly and its 1:10 gear ratio generates an incredibly fast flywheel speed. Requiring less maintenance, belts save the club owner money and decrease liability. They have fewer breakdowns and make less noise.



# **"USER-ASSIST" POST**

ICG's user assist handlebar post technology reduces the handlebar weight to minimize setup challenges. A system that provides a maximum user comfort.



# WATTRATE® LCD COMPUTER

The WattRate<sup>®</sup> LCD Computer features a fully integrated LCD screen with on demand backlight function. A LED indicator located above the LCD screen provides the user the option to apply Coach By Color<sup>®</sup>. The screen displays a wealth of valuable training data such as watts, heart rate, rpms, exercise duration and resistance level. The five touch sensor buttons ensure a fast and intuitive operation of the computer, even during workouts. It's now possible to capture training related data to external devices via Bluetooth and ANT+ (including ICG<sup>®</sup> Connect & ICG<sup>®</sup> Training App).





**CONSOLE DISPLAYS COACH BY COLOR®** PERFORMING IN THE MAXIUM TRAINING ZONE - RED

BIKE 23	\$ 60:02:00	]
<sup>RPM</sup>	LEVEL 61	S d v rj le t
WATT <b>348</b> 112%	<sup>zone</sup> 5	t

## DISPLAY 1

Shows the user's "actual" performance data in one screen view, including rpms, resistance level, watts and training zone.



BIKE 23 \$ 60:02:00

DISPLAY 2
Shows the user's further detailed "actual" performanc data such as heart rate, watt / KG and watt / HR.

BIKE 23	60:02:00
WATT MAX	WATT AVG
658	250
• MAX	• AVG
183	152
RPM MAX	RPM AVG
120	102
MPH MAX	MPH AVG
40	28

## DISPLAY 3

Provides the user with a quick review of "maximum" and "average" performance values during the workout.


BIKE 23	*	60:	02:0
106-150+9		NE 5	
00:10:0	0		10 9
91-105% Z	ONE	4	
00.15.0	0		20.9

00:15:00	20 %
76-90% ZONE 3	
00:25:00	40 %
56-75% ZONE 2	
00:12:00	15 %
< 55% ZONE 1	
00:12:00	15 %

#### DISPLAY 4

Displays real-time feedback of a user's time in each training zone – watt rate, or heart rate training modes.

DE



<sup>RPM</sup> 80

61

THE LED INDICATOR

The LED indicator above the main

based on either watts output or

heart rate, is displayed in colors, as a way to motivate, manage training control and give participants greater understanding of their training.







## IC4 INDOOR CYCLE

~

The IC4 combines modern design with high-grade mechanical components, making it the best premium bike in its class. The belt drivetrain and the magnetic brake system is virtually maintenance-free and also provides a superior ride.

- Magnetic brake system
- Resistance control via lever
- Supported handlebar height adjustment
   Integrated dual bottle holder
- Full cover shroud
- Poly-V belt drivetrain system
- 4-way adjustment of handlebar and saddle
   Premium protection/stretch plates
- Off-set frame geometry with 155 mm Q Factor

- Multi hand position, soft PVC handlebar
- Dual-sided SPD compatible pedals
- Padded unisex sports saddle
- Oversized stabilizer bars incl. leveling feet







164

0

A gas assisted adjustment and pop-pin levers are incorporated into the offset frame.

\*\*\*7\*6\*5\*6\*3\*2\*1 0.1.7



## **"USER-ASSIST" POST**

ICG's user assist handlebar post technology reduces the handlebar weight to minimize setup challenges. A system that provides a maximum user comfort.





## MAGNETIC RESISTANCE

ICG's magnetic resistance is engineering at its best. The resistance lever gives the user tactile feedback and also allows quick adjustment. Located directly beneath the handlebar, the vertical adjustment lever is easy to reach from all riding positions.



## POLY-V BELT DRIVETRAIN

The drivetrain equipped with Poly-V belt is capable of transferring extreme levels of torque smoothly and its 1:10 gear ratio generates an incredibly fast flywheel speed. Requiring less maintenance, belts save the club owner money and decrease liability. They have fewer breakdowns and make less noise.



## **ADVANCED BIKE FIT**

The off-set frame design provides a perfect geometry enabling a wide range of bike adjustments. High-grade aluminum seat and handlebar posts reduce weight, making user-adjustments easier, safer and more durable for the club owner.



**I**C3





## INCREDIBLE RIDE, INCREDIBLE VALUE. THE LIFE FITNESS IC3 PROVIDES THREE CRITICAL COMPONENTS FOR IMPROVING USERS' CYCLING PERFORMANCE


155mm Q Factor, ergonomic handlebar, and advanced geometry. For club-owners, there's ICG's Poly-V belt drivetrain technology for maximum durability and reduced servicing. Take the IC3 for a ride and you'll be a believer.

155mm Q Factor

- High Inertia Flywheel
- Ergo-formed Handlebar
- 4-Way Bike Fit
- Poly-V Belt Drivetrain
- Integrated Dual Bottle Holder
- Aluminum Posts
- Dual-sided SPD-Compatible Pedals
- Premium Protection Plates
- Protection Post Insert
- Oversized Stabilizer Bars
- ANT+ Console (Optional)













#### AS ICG'S ENTRY-LEVEL CYCLE, THE LIFE FITNESS IC2 OFFERS A SIMPLIFIED **SE-SEV** WITHOUT COMPROMISE ON FEAT ATERIALS, PROVEN PREN GRADE M ENGINEERING PROCESS AND STYLING.

The IC2 is a rock-solid product, suitable for high footfall commercial use and offers leading industry warranties.

- Poly-V Belt Drivetrain Aluminum Posts
- Sweat Guard
- 4-way Saddle Adjustment
- Perimeter-Weighted Flywheel
- Dual-Sided SPD-Compatible Pedals
   ANT+ Console (Optional)
- Handlebar Bottle Holder (Optional)

## WATTRATE®

## WHY POWER?

Power meter training on Indoor Cycles heralds a new era. Like heart rate monitors that were used by pro riders they soon became mainstream, power meters are now widespread amongst pro riders, are used by many amateur riders and the great news is they have finally made it to Indoor Cycling for fitness.

WattRate<sup>®</sup> is ICG's technology to measure the user's power output displayed in watts. This performance data can be applied in training programs to maximize workout results.

## FTP: ONE NUMBER THAT COUNTS

Functional Threshold Power is one of the key factors of your power cycling armory but what is it? It's generally agreed that FTP is the maximal power output that can be sustained for the duration of one hour, the classic time trial. FTP is the best single marker for fitness in cycling. The higher your FTP is, the stronger you are, and workouts are recorded as a percent of FTP. This means that when your FTP increases, the workouts get harder to maintain the same difficulty.





#### WHAT?

TEAM ICG

A test used to help measure a user's fitness and establish their 5 colored training zones.

#### HOW?

Every 4 minutes the WATTs target will increase 25 watts, all the rider has to do is "keep it green" for as long as they can.

#### WHY?

More than establishing the perfect Coach By Color<sup>®</sup> training zones for your riders, The "FTP (Power) Test" is a highly engaging, rewarding workout. Its unique color guidance and personal challenge has established a new type of class experience, empowering the opportunity of one instructor monitoring and motivating a large group of users to find their own fitness level together.



To Coach By Color<sup>®</sup> is to bring a simple and intuitive form of communication to Group Cycling to improve the riders experience and to achieve their fitness results in less time. The Coach By Color<sup>®</sup> power program combines accurate zonal training with stimulating color to help coach a member's effort during the workout. Coaching with the addition of Coach By Color<sup>®</sup> stimulates both a psychological and physiological response. Participants 'go for' greater maximal effort and come to understand the reward of recovery effort. The Coach By Color<sup>®</sup> system increases the group dynamic amongst members and enhances instructor communication. Simply; Coach By Color<sup>®</sup> increases social interaction while it maximizes training results, this means members enjoy the process more and reach their goals guicker. Those are the kinds of benefits that boost new-member acquisition and retention.

# TRAINING ZONES

#### COACH BY COLOR® HAS FIVE COLORED TRAINING ZONES: WHITE, BLUE, GREEN YELLOW & RED.

These zones can be linked to WattRate® (Power) and Functional Threshold Power® (FTP), or heart rate and percentage of Heart Rate Max (HRM). FTP represents the workload above which an individual cannot sustain prolonged exercise. Similar to HRM, once an individual's FTP is known, users are assigned the 5 colored zones to accurately coach their effort for the best customized results.



# **COMPUTER FEATURES**

FEATURES	1C5	IC6/7	1C8
WATTRATE® FULL COLOR TFT COMPUTER SCREEN		•	•
WATTRATE® DOT MATRIX LCD COMPUTER SCREEN	•		
WATTRATE® POLAR VIEW			•
CONNECT TECHNOLOGY (BLUETOOTH & ANT+)	•	•	•
COACH BY COLOR® INTENSITY GUIDE (USER ONLY)	•		
COACH BY COLOR® INTENSITY GUIDE (USER & INSTRUCTOR)		•	•
USER FACING LED INDICATOR	•		
INSTRUCTOR FACING FRONT LED DISPLAY		•	•
USER TOUCH SENSOR BUTTONS	•	•	•
BACKLIGHT FEATURE ON DEMAND	•		
PERMANENT BACKLIGHT		٠	•
LAP FEATURE		•	•
QUICK START MODE	٠	•	•
WATTRATE® POWER MODE	٠	•	•
HEART RATE MODE	•	•	•
POWER TESTING (FTP TEST)	٠	•	•
ICG <sup>®</sup> HEAT Workout Animations		•	•
CUSTOM USER DATA INPUT	•	•	•
ICG® TRAINING APP COMPATIBLE	•	•	•
COMPUTER BATTERY POWERED	•		
COMPUTER GENERATOR POWERED		•	•






**IC8** WATTRATE® TFT COMPUTER WITH POLAR VIEW



WATRATE® POLAR VIEW

# BIKE SPECIFICATIONS

DETAILS	IC4	IC5	IC6	IC7	IC8
POWER MEASUREMENT (WATT)	No	WattRate® Power Meter (ISO 20957-10)	WattRate® Power Meter (ISO 20957-10)	WattRate® Direct Power Meter (+/-1%)	WattRate® Direct Power Meter (+/-1%)
COMPUTER	No	WattRate® LCD Computer	WattRate® TFT Computer	WattRate® TFT Computer	WattRate® TFT Computer with Polar View
COMPUTER POWER SUPPLY	No	Batteries	Self-powered generator with LiPo battery	Self-powered generator with LiPo battery	Self-powered generator with LiPo battery
TRAINING INTENSITY GUIDE	No	Coach By Color® (user)	Coach By Color® (user & instructor)	Coach By Color® (user & instructor)	Coach By Color® (user & instructor)
CONNECT TECHNOLOGY	No	Bluetooth & ANT+	Bluetooth & ANT+	Bluetooth & ANT+	Bluetooth & ANT+
WORKOUT TRACKING	No	ICG <sup>®</sup> Training App	ICG <sup>®</sup> Training App	ICG <sup>®</sup> Training App	ICG <sup>®</sup> Training App
RESISTANCE SYSTEM	Magnetic	Magnetic	Magnetic	Magnetic	0 - 3800W magnetic resistance
EMERGENCY STOP	Push (EN-957-10)	Push (EN-957-10)	Push (EN-957-10)	Push (EN-957-10)	N/A
FLYWHEEL	Rear, aluminum , evenly-weighted	Rear, aluminum , evenly-weighted	Rear, aluminum , evenly-weighted	Rear, aluminum , evenly-weighted	Rear, aluminum , evenly-weighted
DRIVETRAIN	Poly-V belt	Poly-V belt	Poly-V belt	2-stage hybrid Poly-V & tooth belt	2-stage hybrid chain & Poly-V belt, freewheel
DRIVETRAIN GEAR RATIO	1:10	1:10	1:10	1:11	1:13,75
FRAME COLOR	Matte slate	Matte slate	Matte slate	Matte slate	Matte slate
FRAME MATERIAL	Steel	Steel	Steel	Steel	Steel
SHROUDS/GUARDS	Full frame	Full frame	Full frame	Full frame	Full frame
FRAME DESIGN	Off-set	Off-set	Off-set	Off-set with arc frame access	Off-set with arc frame access
ADJUSTMENT TYPE	Dials & levers	Dials & levers	Dials & levers	Levers	Levers
POSTS & SLIDERS	Aluminum, pin-to-lock adjustment	Aluminum, pin-to-lock adjustment	Aluminum, pin-to-lock adjustment	Aluminum, stepless adjustment	Aluminum, stepless adjustment
USER ASSIST ADJUSTMENTS	Handlebar assisted	Handlebar assisted	Handlebar assisted	Handlebar and saddle assisted	Handlebar and saddle assisted
Q-FACTOR	155mm	155mm	155mm	155mm	155mm
CRANK TYPE	CrMo 172,5mm	CrMo 172,5mm	CrMo 172,5mm	CrMo 172,5mm	CrMo 172,5mm
PEDAL TYPE	Dual-sided SPD & toe cage	Dual-sided SPD & toe cage	Dual-sided SPD & toe cage	Dual-sided SPD & toe cage	Dual-sided SPD & toe cage
HANDLEBAR	Ergo-formed, multi position, soft PVC	Ergo-formed, multi position, soft PVC	Ergo-formed, multi position, soft PVC	Ergo-formed, multi position, soft PVC	Pro performance handlebar, soft PVC
HANDLEBAR ADJUSTMENTS	Vertical & horizontal	Vertical & horizontal	Vertical & horizontal	4-way stepless, vertical & horizontal	4-way stepless, vertical & horizontal
SADDLE	Unisex padded sport saddle	Unisex padded sport saddle	Unisex padded sport saddle	Unisex padded sport saddle	Unisex padded performance saddle
SADDLE ADJUSTMENTS	Vertical & horizontal	Vertical & horizontal	Vertical & horizontal	4-way stepless, vertical & horizontal	4-way stepless, vertical & horizontal
WATER BOTTLE HOLDER	Dual, integrated on handlebar	Dual, integrated on handlebar	Dual, integrated on handlebar	Dual, integrated on handlebar	Single, integrated on handlebar
FRAME STABILIZER BARS	Oversized, hidden bolts & fixings	Oversized, hidden bolts & fixings	Oversized, hidden bolts & fixings	Oversized, hidden bolts & fixings	Oversized, hidden bolts & fixings
PROTECTION AND STRETCH PLATES	Molded form-fit with stretch plate	Molded form-fit with stretch plate	Molded form-fit with stretch plate	Molded form-fit with stretch plate	Molded form-fit with stretch plate
MAX USER WEIGHT	150 kg	150 kg	150 kg	150 kg	150 kg
ASSEMBLED WEIGHT	50 kg	51 kg	51 kg	54 kg	54 kg
ASSEMBLED DIMENSIONS	L132xB52xH120cm	L132xB52xH120cm	L132xB52xH120cm	L132xB52xH102cm	L144xB52xH103cm
LEVELING FEET	4	4	4	4	4
TRANSPORT WHEELS	2	2	2	2	2



# GITAL

POWERED BY ICG®

C.C.

.....

COLUMN -

.....

----



# MYRIDE VX® PERSONAL



•

# MYRIDE VX® GROUP

**S** 053




# ICG® TRAINING APP YOUR MORE COLORFUL POWERFUL PERSONAL TRAINER

Provide your members with free workouts endorsed by pro athletes, and designed by ICG Master Trainers - to take their training to the max. Available in the App Store and Google Play NOW!!



DIGITAL





# YOUR MORE COLORFUL POWERFUL PERSONAL TRAINER


WORKOUT 01 - 02.10.15 - 11.19

ALORIES

9 9 9 9

Endorsed by pro athletes, and designed by ICG<sup>®</sup> Master Trainers the ICG<sup>®</sup> Training App provides free workouts to take your training to the max. Via Bluetooth 4.0 you can now pair your training applications to view, save and track workout history. Select workouts by fitness goal, sport activity or specialist program then match your bike's console to the workout's color to be in the right training zone.









# ICG® TRAINING APP USERS CAN SELECT, CUSTOMIZE, SAVE AND EVEN SHARE WORKOUTS **BETWEEN FRIENDS.**

These same, intuitive features have been designed to empower personal trainers to send workouts to their clients, and group instructors to create or select routines, sync music and playback in their classes. Providing your members with powerful workouts has never been so easy.

- Select workouts by fitness goal, sport activity or specialist program
- Color Match it's the easiest way to train with power, and guarantees results
- Be the motivator and the motivated by customizing workouts and sharing with friends
- Ready, steady, go fast user data transfer onto the WattRate<sup>®</sup> Computer
- Data exchange with external devices save & track your fitness results after every workout
- Personal trainer? Build and send workouts to your clients to keep them on track
- Group instructor? Make life easier, select ready-to-go workouts or create and store all your routines with synced music on one devise

# S E L E C T **CUSTOMIZE & SHARE**





# ICG® CONNECT YOUR CONNECTED CYCLING EXPERIENCE

Introducing ICG<sup>®</sup> Connect, a digital platform created to deliver data-visualisation and gaming to unite riders by tracking group performance, providing team competition and rewarding group leaders whilst celebrating individual achievement.





# ICG® CONNECT.

Unboxed and installed in the studio, Connect devices collectively monitor, manage, and control the group's workout data to drive the connected experience.

- 10.1" HD Touch Screen
- Media Server
- Router / ANT+ Receivers



# **CONNECTED BIKES.**

Train smarter with up to 40 performance metrics transmitted every second to Connect, and displayed on the personal computer of each bike.

- IC5 Indoor Cycle
- IC6 Indoor Cycle
- IC7 Indoor Cycle
- IC8 Power Trainer



# **CONNECTED APP.**

ICG® Training adjusts connected bikes to your members' personal settings and identifies them to Connect. Participants can record activity, view results, and share with friends and coaches.

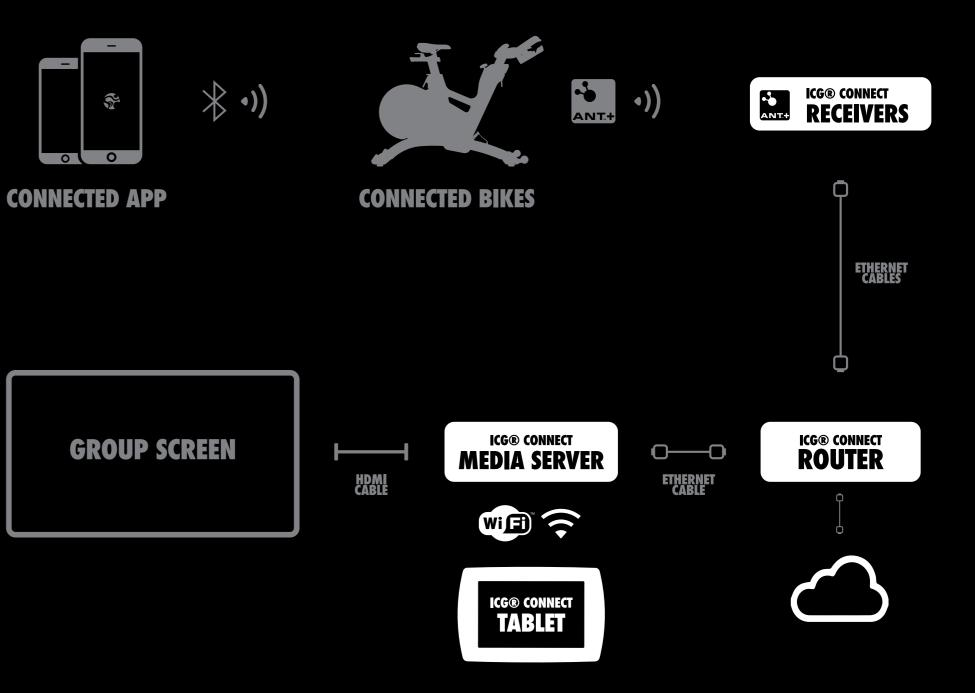
- A faster way to personalise connected bikes
- Personally identifies participants to connect for leaderboards
  Records activity and connects riders to friends and coaches
- beyond the class



# **CONNECTED TRAINING.**

Instructors will receive guidance on Connect's Power, Heart Rate and QuickStart training modes to deliver inspired connected classes.

- Live Coach By Color<sup>®</sup> courses / Online resources
- Pre-designed workouts on ICG<sup>®</sup> Training



# THE TECHNOLOGY

# MANY COMPANIES BUILD BIKES, AND MANY MORE DEVELOP APPS, BUT ICG® IS THE FIRST TO DESIGN A TRULY INTERCONNECTED USER EXPERIENCE BETWEEN THE TWO.

The users' connected bike computer, the instructor's tablet and the group's large display all mirror the same performance metrics, User Interface (UI) and animations to make coaching and following instruction flawless.

Moreover, the immersive qualities of this interconnected experience drive greater training engagement.



-----

......

\*\*\*\*\*\*\*\*\*\*\*\*\*

.....

.........

....... .....

........ .........

..... ..... .....

......

> ..... ..... ...... .....

COMPUTER

1 210 BKE @ 8 48 22 00

.....





# THE SOFTWARE

MEASUREMENT AND MOTIVATION COME IN DIFFERENT FORMS, THAT'S WHY CONNECT DELIVERS A VARIETY OF PROGRAMS, MODES AND FEATURES TO GET ALL INDOOR CYCLING FANATICS ENGAGED.

All workout options are controlled by the instructor.

# THE EXPERIENCE

## IN EVERY CLASS, PARTICIPANTS RIDE FOR, WITH AND AGAINST EACH OTHER TO MEET THE GROUP TARGET, WIN TEAM BATTLES AND ACHIEVE PERSONAL BESTS.

-

Connect technology amplifies the class energy by making it visible and the connected experience brings riders closer to their goals and each other.

# ICG CONNECT PROGRAMS



# QUICK START

Coaching to RPM

# POWER TRAINING

Coaching to Power with personalised %FTP training zones

# HEART RATE TRAINING

100000 .....

-----

A COLUMN TO A COLUMN -----..........

. . . . . . . . . . . .

•••••••

.....

....

. .

Coaching to Heart Rate with personalised %HRM training zones



# ICG CONNECT MODES





Capturing all the riders' collective effort

A STREET STREET -----

-----

......

----------



# PERSONAL

Encouraging an individuals achievement



# SCENIC

Creating a group immersive journey

44 EFFORT POINTS

😽 GROUP





# ICG® CONNECT FEATURES

St LEADERS



# BATTLE

To stimulate peak performance through healthy competition



# ATHLETE VIEW

A closer look at the group's performance



# LEADERBOARD

Rewarding the top riders in class



TEAM POINTS

A single metric to achieve group goals







# RIDE EVERYMERE ANYTIME

MYRIDE® VX BRINGS YOU THE BEST IN IMMERSIVE, VIDEO-BASED FITNESS PROGRAMING FOR YOUR GROUP CYCLING STUDIO, AND THE GYM FLOOR.

Se 077



# PERSONAL

# MYRIDE® VX GIVES OUR AWARD WINNING INDOOR CYCLES A FULL BOOST OF ADRENALINE.

Adding immersive, video-based instruction directly to the handlebar redefines the bike's user experience. Unlike bikes that only offer "exertainment", or bikes that focus on pure performance data, our Indoor Cycles with Myride VX does both, and better; advanced data accuracy, results-orientated coaching, and stunning footage from around the globe.

#### **BENEFITS:**

Offer the growing cycling, triathlon, and "athletic-minded" consumer the world's most accurate power-based Indoor Cycle with cutting-edge motivation to strengthen your membership.

Excite and support all your members – beginners to advanced - with the most awarded Indoor Cycle ever, packed with Myride VX's guidance and measurement they need to achieve their goals.

Maximise your club's outreach and marketing with innovative, fun fitness solutions.



# **MYRIDE® VX** PERSONAL

## GYM FLOOR EXAMPLE



\*No Audio Visual equipment is required. Headphones not included.

#### HARDWARE

**1**x TABLET FOR ON-DEMAND VIRTUAL WORKOUT SELECTION **1**× INDOOR CYCLE TABLET MOUNT

#### APPS

MYRIDE® WORLD VIEW MYRIDE<sup>®</sup> STUDIO COACH MYRIDE® TOUR COACH



\* All apps listed are included with purchase. \* Future app content releases are excluded. \* Compatible with: IC4, IC5, IC6 ,IC7 Indoor Cycles & IC8 Power Trainer.



# GROUP

### SELECT, PLAY AND CONTROL VIDEO ON A BIG SCREEN FOR GROUP OR TEAM PARTICIPATION.

Instructors can use apps to enhance live training sessions, and facilities can use them to schedule virtual classes online or play on demand. Driving more people through the door more often has never been so simple.

### **BENEFITS:**

Maximize studio and cardio space at off-peak times with world-class, highly motivating virtual workouts without increasing your operational budget.

Group exercise is globally proven to positively impact club acquisition and retention.

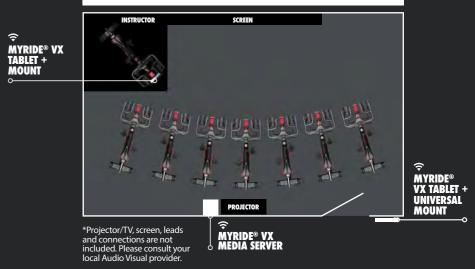
Through live video you can virtually expand and enhance your live program to stay ahead of competition.

You'll never have to cancel a class again. The virtual offering is always available with world-class presenters delivering premium programing whenever you cannot get cover.



# Myride® vx GROUP

## GROUP STUDIO EXAMPLE



#### HARDWARE

1x TABLET FOR INSTRUCTOR "LIVE APP" CONTROL
1x TABLET FOR ON-DEMAND VIRTUAL WORKOUT SELECTION
1x INDOOR CYCLE TABLET MOUNT
2x UNIVERSAL DESKTOP/WALL TABLET MOUNTS
1x MEDIA SERVER (TO CONNECT TO PROJECTOR)

#### APPS

MYRIDE®+ LIVE Myride® Studio Coach Myride® Tour Coach

\* All apps listed are included with purchase. \* Future app content releases are excluded. \* Available for all bikes makes and models.





## INDOOR CYCLE INTEGRATION

# **THE FUTURE OF** INDOOR CYCLING **STUDIOS**

Technology is driving Indoor Cycling, and will continue to affect the future of not only cycling, but the fitness industry as a whole. At ICG<sup>®</sup> we are already implementing the first of many phased solutions to keep your studios ahead of the field.





## ALL OUR MYRIDE VX "VIRTUALLY INSTRUCTED APPS" FEATURE COACH BY COLOR® INSTRUCTION - SO YOUR USERS, KNOW EXACTLY HOW MUCH EFFORT TO GIVE WHEN RIDING OUR INDOOR CYCLES.

Such easy-to-follow, and engaging coaching takes the category of "virtual" workouts to a new level, and this is only the start.\*



# **MYRIDE**® WORLD VIEW



# RIDE FREE OF ANY DISTRACTION AND GET IMMERSED IN THE STUNNING VIEW AHEAD.

Your customers love your classes, but sometimes they just want to ride free of coaching, music and any distraction other than the beautiful view ahead. When your members cannot hit the road or the trail, they have World View.

LANGUAGES: NOT APPLICABLE

**APP USE:** Myride® VX Personal















# MYRIDE® TOUR COACH



# TERRAIN-FOCUSED FOOTAGE FROM ALL OVER THE WORLD.

Paired with chart-quality music and world-class voice-over coaching delivers fun yet fierce workouts.

The exclusive, speed interacting scenery is stunning. Participants ride it like they see it.

tiglas

Ontario Cu

**LANGUAGES:** English, german, spanish

**APP USE:** Myride® VX group MYRIDE<sup>®</sup> VX PERSONAL









DIGITAL

# **MYRIDE**® STUDIO COACH




# IMMERSIVE ON-SCREEN COACHED WORKOUTS DELIVER RESULTS.

Riding to world-class instruction and chart-quality music your members will get fitter, faster and stronger - and love every minute of it. Our three different program formats appeal to all kinds of members. No matter who they are, how much time they have or what class style they prefer, we've got it covered.

**LANGUAGES:** English, german, spanish

**APP USE:** Myride® VX group Myride® VX personal

086 🛠





# MYRIDE® + LIVE APP



## THE WORLD'S FIRST APP **TO ENHANCE LIVE INDOOR CYCLING CLASSES WITH** FORWARD-MOTION VIDEO.

Using ICG's pioneering Simulation, Interaction and Telepresence (SIT) teaching methods to improve a user's fitness outcome and entertainment. To reach a fitness and cycling audience with imagery and music creates a synergy that lifts Indoor Cycling to new heights. Some say visualize it. Some say reference it. We say see it. Then ride it.

LANGUAGES: Not Applicable **APP USE:** Myride® VX group





## **ICG® CERTIFICATIONS**

ICG® WATTRATE® POWER 1 ICG® CERTIFICATION

## ICG<sup>®</sup> PROGRAMS

ICG® COACH BY COLOR® ICG® MYRIDE®+ LIVE COACHING

## ICG<sup>®</sup> CECS

ICG® AGING AND ADAPTATION ICG® COMPETITIVE CYCLING ICG® DRI TRI ICG® HEART RATE TRAINING ICG® MUSIC & MOTION ICG® OVERTRAINING ICG® OVERTRAINING ICG® STRETCHING ICG® SURVIVOR ICG® NUTRITION

For information on ICG<sup>®</sup> Education -Contact us or visit WWW.TEAMICG.COM

# QUALITY AND INNOVATION ARE CENTRAL TO OUR BUSINESS

ICG<sup>®</sup> is the world's leading manufacturer of the highest quality indoor bikes. We pride ourselves on creating and delivering the same quality of training courses and quality programs that have been developed to make a real impact.

Our ethos is to work hard to develop new technology in our products and then teach you how to use this innovative technology to be able to constantly improve the service you deliver to your clients. Our training programs have been developed to support personal trainers and group fitness instructors do the job they love.

# SOCIAL MEDIA



**FACEBOOK** www.facebook.com/teamicg





YOUTUBE www.youtube.com/teamicg



INSTAGRAM www.instagram.com/teamicg



# INDEX

04	IC8 POWER TRAINER INTRO	50
06	IC8 POWER TRAINER	52
80	IC8 POWER TRAINER FEATURES	54
14	IC8 WATTRATE® TFT COMPUTER	58
16	INDOOR CYCLE INTRO	60
18	IC7 INDOOR CYCLE	62
20	IC7 INDOOR CYCLE FEATURES	64
26	IC7 WATTRATE® TFT COMPUTER	66
28	IC6 INDOOR CYCLE	68
30	IC6 INDOOR CYCLE FEATURES	70
32	IC6 WATTRATE® TFT COMPUTER	72
34	IC5 INDOOR CYCLE	74
36	IC5 INDOOR CYCLE FEATURES	76
38	IC5 WATTRATE®LCD COMPUTER	78
40	IC4 INDOOR CYCLE	80
42	IC4 INDOOR CYCLE FEATURES	82
44	IC3 INDOOR CYCLE	84
46	IC2 INDOOR CYCLE	86
48	COACH BY COLOR <sup>®</sup> / FTP TEST	88

COMPUTER FEATURES & SPECIFICATIONS
ICG® DIGITAL INTRO
ICG <sup>®</sup> TRAINING APP INTRO
ICG® TRAINING APP FEATURES
ICG <sup>®</sup> CONNECT INTRO
ICG <sup>®</sup> CONNECT UNBOXED
ICG <sup>®</sup> CONNECT TECHNOLOGY
ICG <sup>®</sup> CONNECT SOFTWARE & EXPERIENCE
ICG <sup>®</sup> CONNECT PROGRAMS
ICG <sup>®</sup> CONNECT MODES
ICG <sup>®</sup> CONNECT FEATURES
ICG <sup>®</sup> CONNECT HEAT
MYRIDE® VX INTRO
MYRIDE® VX - PERSONAL
MYRIDE® VX - GROUP
MYRIDE® VX - INDOOR CYCLE INTEGRATION
MYRIDE® TOUR COACH / MYRIDE® WORLD VIE
MYRIDE® STUDIO COACH / MYRIDE® + LIVE
EDUCATION



Note: ICG<sup>®</sup> does not have any relationship with any of the sponsors of the individuals, nor do those sponsors endorse ICG<sup>®</sup> or any of its products.

Changes to the product and services may occur. ©2018 Life Fitness, a division of Brunswick Corporation. All rights reserved. Life Fitness is a registered trademark of Brunswick Corporation. ICG, WattRate and Coach By Color are registered trademarks of Protokon Kft., a subsidiary of Brunswick Corporation.